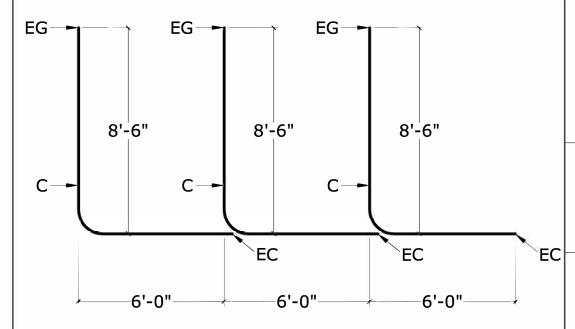
Surface Mounted Cubicle Curtain Track



MATERIAL	Extruded Aluminum		
FINISH	Satin Anodized or White Baked Enamel		
BENDS	All bends shall be 12" radius and up to 90 degrees		
CARRIERS	ROLLER 12 - Nylon axle, two nylon wheels, tangle		
/Ft	free nylon swivel, and nickel plated steel hook.		



TYPICAL TRACK PARTS:

1207 End Cap: Aluminum End Cap is used as a permanent stop for curtain

carriers. It is secured to the track with one (1) rivet.

1208 Connector: Aluminum connector is used to join two pieces of track. It is

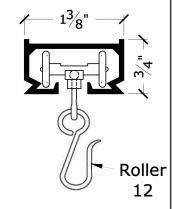
secured with four (4) rivets, two per track piece.

1210 End Gate: Plastic End Gate provides a removable cap for easy addition

and removal of curtain carriers. It is secured to the track with

one (1) rivet.

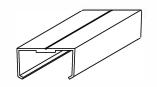
1200CT



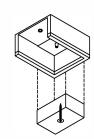
1207 End Cap (EC)



1208 Connector (C)



1210 End Gate (EG)



ARCHITECT	DATE	
CONTRACTOR	DATE REV	
DISTRIBUTOR	DRAWN BY	
PROJECT	JOB #	
	SHEET	